

5 Hydrogen sulfide in a cesspit is reduced to zero

 Preventing hydrogen sulfide generation and cost reduction can be achieved at the same time

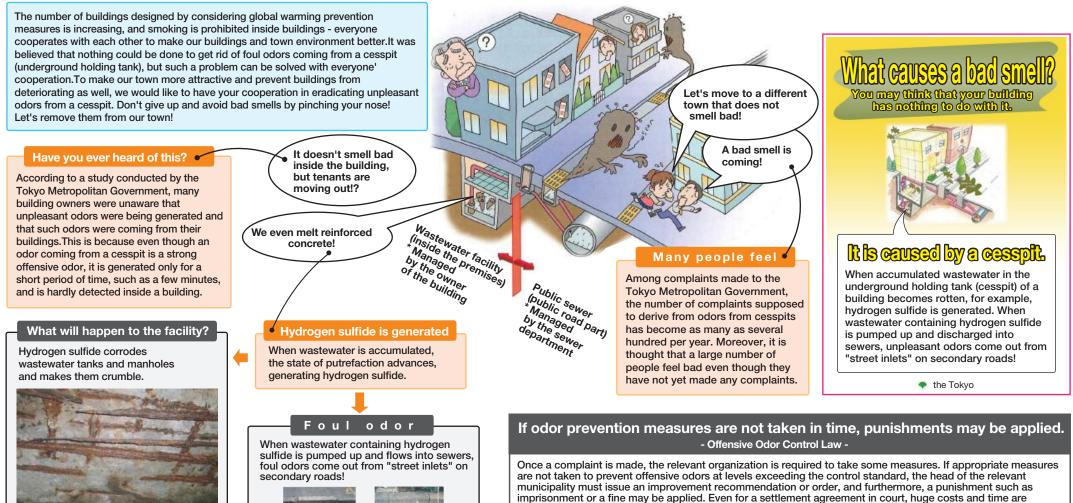




Current state of cesspits excerpt from the brochure published by the Tokyo Metropolitan Government

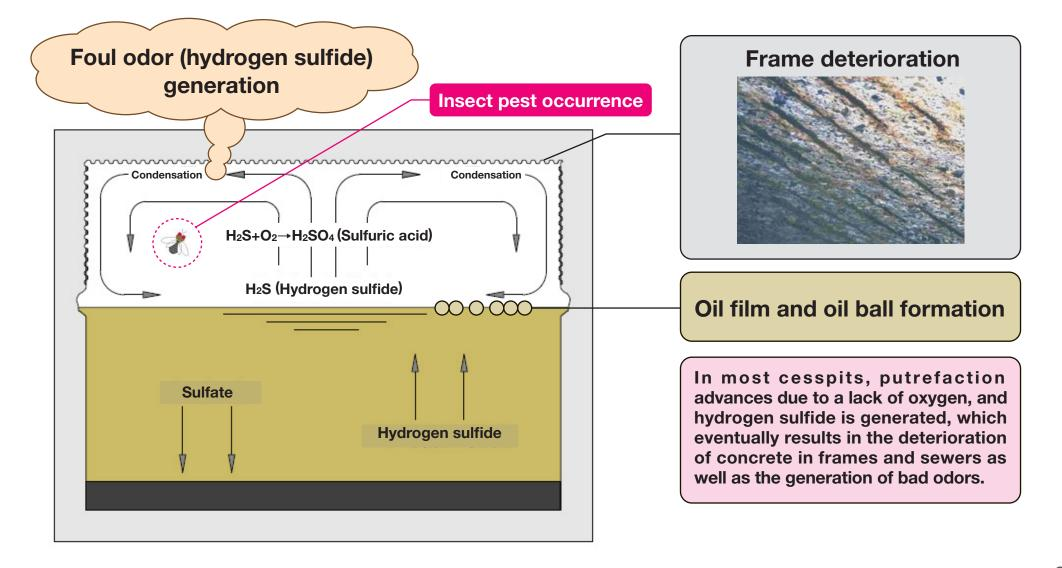
required.If measures are taken after a complaint is made as above, not only is the burden heavy in terms of money and labor, but also the public image of the organization can be ruined. Do not think that things are OK as long as no complaint is being made. To avoid the above situation, let's make daily efforts to prevent foul odors! (Excerpt from a Ministry of the Environment brochure"Offensive Odor Control Law Guide Pamphlet (September 2006)")

Aquablaster diffusion pipe





Cesspit putrefaction mechanism



Actual worksite conditions

Aquablaster diffusion pipe





Hotel cesspit photo 1

An underwater stirrer was installed. The white blurred parts in the photo are numerous sand flies. A huge number of maggots grow in oil floating on the water surface, and the hydrogen sulfide concentration is over 50ppm.

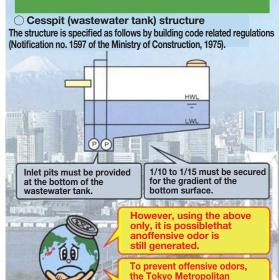
Hotel cesspit photo (2)

Although aeration is performed, it just forms oil balls because the amount of air is not enough. The hydrogen sulfide concentration has exceeded 700ppm before, and the problem is yet to be solved.

Sewer pipe life shortened due to hydrogen sulfide

Now, sewer pipes are corroding steadily due to hydrogen sulfide produced from cesspits. It is of great concern to municipalities.

To those who install a cesspit Design a building without odor.



Differences in sewer pipe life due to differences in hydrogen sulfide concentration

	Life (
Pipe	Hydrogen sulfide concentration Average: 4.1ppm	Hydrogen sulfide concentration Average: 11.6ppm	Shortened life
400mm	39.1 years	13.8 years	25.3 years
450mm	44.0 years	15.6 years	28.4 years
500mm	50.9 years	18.0 years	32.9 years
600mm	65.5 years	23.1 years	42.4 years
700mm	81.1 years	28.7 years	52.4 years

According to the Tokyo Metropolitan Gov., Bureau of Sewerage survey data, a trial calculation shows that due to the influence of hydrogen sulfide produced from cesspits, if no measures are taken, the sewer pipe life will be shortened by a maximum of 50 years or more.

Tokyo Metropolitan Government Guideline Brochure http://www.gesui.metro.tokyo.jp/ Measures against odors from cesspits

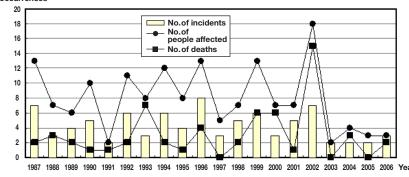
the Tokyo

Government established

Danger of hydrogen sulfide



Hydrogen sulfide poisoning occurrence situation (1987 to 2006)



The chart on the left shows statistics on industrial accidents caused by hydrogen sulfide, as published by the Ministry of Health, Labour and Welfare. Every year,

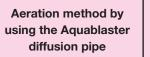
Danger of hydrogen sulfide		
Hydrogen sulfide (ppm)	Effect	
0.03	Smell detection lower limit	
5	Unpleasant smell	
50 to 100	respiratory tract irritation, conjunctivitis	
100 to 200	Loss of sense of smell	
200 to 300	Subacute poisonings in one hour	
600	Fatal poisonings in one hour	
1,000 to 2,000 Instantaneous death		
* When the concentration becomes high, contrarily it becomes more difficult to detect an odor and the sense of smell is lost. Special care must be taken.		

6

Previous putrefaction prevention devices

Method	Description	Feature and effect	Product	Conclusion
Jet ejector intake stirring method	Using the force of the water blast produced by a pump, air is taken in from the ejector to produce gas-liquid mixed currents.	The device can be easily installed at low cost. However, with kitchen wastewater load, it is difficult to secure a dissolved oxygen concentration of 2.0mg/L or more. Price: 400,000 to 1,000,000 yen/set. Installation cost required separately.		A ventilator is available from Aience. However, many such products must be installed to secure a dissolved oxygen concentration of 2.0mg/L; this method is therefore not so effective.
Shaft-aeration type underwater stirring aeration method	Using the force of a water blast produced by a pump, air is taken in from the ejector to produce gas-liquid mixed currents.	This method does not reach the point of stirring water in the pit efficiently, and compared to the Aquablaster diffusion pipe, it is not expected to be effective, and maintenance is also difficult. Price: 2 million yen/set of 4 units. Pump control panel included. Installation cost separately required.		A similar product, the Sludge Eater diffusion pipe, is available among Aience products. However, many such products must be installed to secure a dissolved oxygen concentration of 2.0mg/L; this method is therefore not so effective.
Underwater stirring aeration aerator method	In this method, water is stirred with pumps and air is fed with blowers at the same time.	Stirring water with pumps and feeding air with blowers appear to be effective at first, but it is not true because the oxygen dissolution efficiency is rather low considering power consumption. Price: 500,000 to 800,000 yen/set	Balance and a second se	In some hotels using this type of device, a problem with odor occurred. The Aquablaster diffusion pipe improved the situation related to not only odor but also water quality.
Immediate wastewater pump-up method	In this method, pumps are installed in the pit so that wastewater is discharged before it accumulates.	This method simply prevents water from accumulating in the pit. However, since wastewater is discharged with untreated oil content and while pH is low, it leads to sewer deterioration.		This method is symptomatic treatment, and does not give consideration to sewer pipe deterioration, so it does not seem to be a fundamental solution.

However, none of the above was conclusive. But then...



A method of securing a dissolved oxygen concentration of 2.0mg/L or more with a diffusion pipe with high oxygen dissolution efficiency

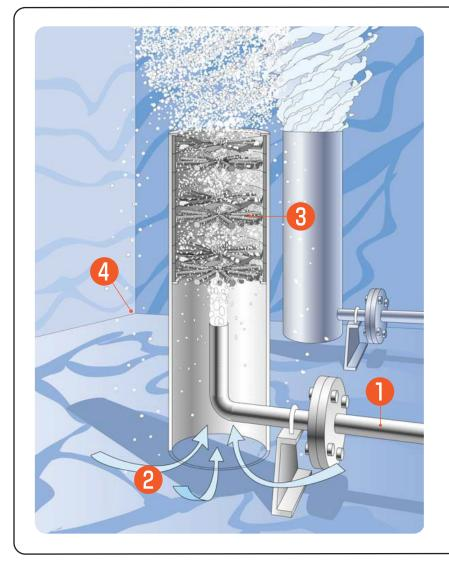
When Aquablaster units are laid out properly according to the tank, since the oxygen dissolution efficiency is very high, to say nothing of putrefaction prevention, water purification can be expected.

 $\mbox{Price: 100,000 to 150,000 yen/m (Actual capacity of water tank)}$ Air blower, installation cost included



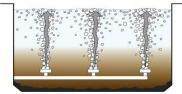
When an Aquablaster diffusion pipe unit is properly designed and laid out, the dissolved oxygen concentration reaches 2.0mg/L or more. This solves the problem.

Diffusion pipe Aquablaster mechanism



- Air from the blower is emitted through the nozzle as a high speed air blast.
- 2 Water and sludge at the bottom are swept up by an air lift effect.
- With special shaped fins newly developed by using fluid ynamics (patent pending),air and water are vigorously mixed together to generate nano air bubbles and swirling flows.
- When swirling flows are generated, nano air bubbles are also supplied to the corner sections at the bottom of the water tank, where the dissolved oxygen concentration does not increase easily.

Conventional aeration system



Sludge accumulates at the bottom and becomes anaerobic.



Oxygen spreads over the entire tank and sludge does not settle at the bottom.

Circulating aeration system

Performance comparison table

Method	Capability to stop hydrogen sulfide		Stirring	Initial costs	Running costs	Problem solving capability
Full aeration method by using the Aquablaster diffusion pipe	10	10	9	6	8	10
Jet ejector intake stirring method	5	6	6	8	8	5
Shaft-aeration type underwater stirring aeration method	5	7	7	6	6	5
Underwater stirring aeration	5	7	7	4	3	3
Immediate wastewater pump pump-upmethodaerator method	3	2	2	8	8	5

Advantages of introducing the Aquablaster diffusion pipe

Aquablaster diffusion pipe



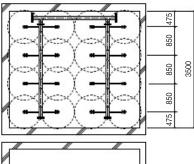


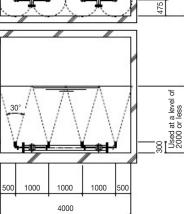
- (1) The Aquablaster diffusion pipe can provide a fundamental solution to water putrefaction.
- (2) The Aquablaster diffusion pipe prevents frame and device deterioration caused by hydrogen sulfide and maintains property values.
- (3) The amount of generated sludge is radically reduced, so that the equipment cost can be depreciated in a few years.
- (4) Insect pests attracted by putrid odors are fended off, making the facility sanitary.

Aquablaster diffusion pipe installation example

Diffusion pipe Aquablaster Type AS-200/250









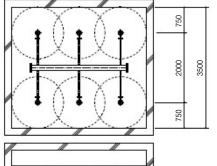
Diffusion pipe Aquablaster Type AS-200/250

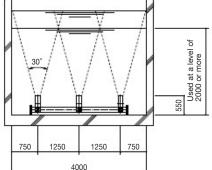
Recommended water depth: Used at a level of 600 to 2000mm (This is not applicable when using in an adjustment tank. Usable also at a maximum water level of 4500mm)

Air injection angle : 30 degrees (* The design is prepared so that injection trajectories intersect themselves on the water surface. Therefore, the lower the water depth, the more injection trajectories it takes.)

Diffusion pipe Aquablaster Type AL-1500









Diffusion pipe Aquablaster Type AL-1500

Recommended water depth: Used at a level of 2000 to 6000mm (This is not applicable to high-load circulating water like a paint booth or deep water aeration.)

Air injection angle: 30 degrees (* The design is prepared so that injection trajectories intersect themselves on the water surface. Therefore, the lower the water depth, the more injection trajectories it takes.)

Supply examples

Aquablaster diffusion pipe



Food plant Wastewater

treatment pit Water purification and putrefaction prevention

January 2009



Food plant Wastewater treatment pit Water purification and putrefaction prevention February 2009



Fixed route bus storage yard Car wash wastewater treatment pit Water purification and putrefaction prevention

December 2008



Food plant Wastewater treatment pit

Water purification and putrefaction prevention

January 2009



Vehicle factory Circulating water pit Putrefaction prevention and water purification February 2009





treatment





SHIMADZU CORPORATION Head office Kitchen wastewater treatment pit Water purification and

deodorization

September 2007





Kitchen wastewater treatment pit

Water purification and deodorization

February 1999

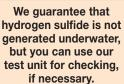


Fixed route bus storage yard Car wash wastewater treatment pit Putrefaction prevention and water purification **July 2008**

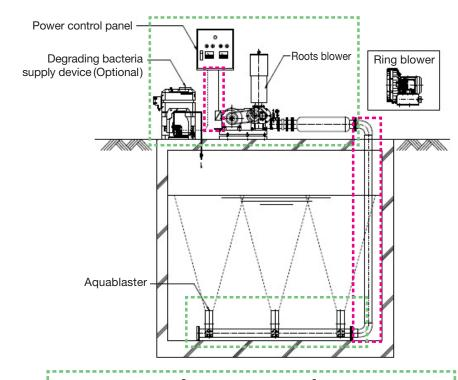




Plastic drum test unit



System's device configuration and scope of work Aquablaster diffusion pipe



[Basic scope of work]

Design and manufacture from the Acquablaster diffusion pipe to header piping, 50L tank 30cc/min to ...roots blower selection and supply, degrading bacteria supply device(optional) selection and supply, power control panel design and supply

[Scope separate from basic scope] On-site unit piping installation work, connecting piping work (material supply and work), electrical work for both primary and secondarysides, cost of transportation, cost of implementation management, cost of water quality analysis, cleaning of existing facility, removal of existing items, foundation and civil work

Aquablaster diffusion pipe			
Product name Applied air volume (per unit) Applied water dept		Applied water depth	
AS-200	0.15-0.20㎡/min	0.6-2.0m	
AS-250	0.20-0.30m³/min	0.6-2.0m	
AL-1500	0.75-1.50㎡/min	1.5-6.0m	

Aeration blower		
Model Total air volume Applied water dept		Applied water depth
Ring blower	1.0−6.0 mੈ/min	0.6-1.2m
Roots blower	1.0−20.0 m [*] /min	1.2-6.0m

Degrading bacteria supply device (Optional)		
Model Drip amount		
50L tank	30cc/min to	
100L tank	30cc/min to	
200L tank	30cc/min to	



https://www.aience.co.jp/en/